Configurations for NEXEDGE Systems

Conventional	Conventional IP Network	NXDN Type-D Trunking	NXDN Type-C Trunking	NXDN Type-C Trunking Generation 2
<mark>(((•)))</mark>	(((,))) (((,))) P Network	<mark>(((•)))</mark>	(((()))) (((()))) IP Network	(((,))) (((,))) (((,))) (((,))) (((,))) (((,))) (((,))) (((,))) (((,))) (((,))) (((,))) (((,))) (((,))) (((,))) (((,))) (((,))) (((,))) (((,)))
(No trunking)	(No trunking)	Decentralized control trunking	Centralized control trunking	Centralized control trunking server-based architecture
Single site	Up to 16 sites (unicast) Up to 48 sites (multicast)	Single site	Up to 48 sites	Up to 1000 sites
Cost & capacity baseline	Cost effective coverage	Cost effective capacity	Capacity and coverage	Capacity, coverage and control

Specifications are subject to change without notice, due to advancements in technology.

AMBE+2[™] is a trademark of Digital Voice Systems Inc. Microsoft®, Windows®, MapPoint®, Visual Studio®, Visual C#®, and .NET Framework® are registered trademarks of Microsoft Corporation in the United States and other countries. Apple, iPad, iPhone, and iTunes are trademarks of Apple Inc. registered in the U.S. and other countries. App Store is a service mark of Apple Inc. Google Earth™ is a trademark of Google Inc. Wi-Fi® is a registered trademark of Wi-Fi Alliance. UNIX is a registered trademark of The Open Group in the United States and other countries. Icom, Icom Inc. and the IDAS are registered trademarks of Icom Incorporated. NXDN™ is a registered trademark of JVCKENWOOD Corporation and Icom Inc. NEXEDGE® is a registered trademark of JVCKENWOOD Corporation. on or using Google Earth software or using service is subject to Google Inc. Terms of Service, Legal Notices and Additional Terms.



JVCKENWOOD USA Corporation

Communications Sector Headquarters 3970 Johns Creek Court, Suite 100, Suwanee, GA 30024-1265

Order Administration/Distribution P.O. BOX 22745, 2201 East Dominguez St., Long Beach, CA 90801-5745 http://www.kenwood.com/usa/com/ http://comms.kenwood.com/en/

JVCKENWOOD Canada Inc.

Canadian Headquarters and Distribution 6070 Kestrel Road, Mississauga, Ontario, Canada L5T 1S8 http://www.kenwood.com/ca/com/ http://comms.kenwood.com/en/



CL812K-E-20-3



http://comms.kenwood.com

KENWOOD



000000000000000

NEXEDGE DIGITAL SYSTEMS

For many organizations, radios now play a critical role in ensuring everything from smooth daily operations to the coordinated response demanded by critical incidents. In a rapidly changing world, business, industry and public safety communications requirements have evolved from the basics of user-friendly operability to the innovative features enabled by the latest digital technologies. And setting the pace is KENWOOD's NEXEDGE.

NEXEDGE has been proven to be one of the most versatile communications systems available today, capable of satisfying a wide range of government and industry users. Offering conventional operation through to multi-site trunking, as well as paced migration from analog to digital, NEXEDGE is a perfect fit for any organization.

NEXEDGE[®]-ability

NEXEDGE is KENWOOD's innovative digital conventional and trunked radio solution, designed to meet the highest demands of today's communications environment and to provide users with a multitude of NEXEDGE-abilities to transform their operations.

30

Intelligibility Superior Audio Quality
Reliability Fault Tolerant by Design
Flexibility Easy Configuration Changes
Scalability Expands to Meet Your Requirements
Manageability Fleet Management at Your Fingertips
Durability Engineered to Meet Stringent Military Specifications

And now, NEXEDGE steps into its 2nd chapter...

Building on this success, KENWOOD has developed satisfy all your needs. In this brochure where you see this sign is when the new NEXEDGE Generation 2 (Gen2). Supporting net-Gen2 capabilities of Gen2 are described. works with as many as 1,000 sites, Gen2 delivers a significant boost in network scale and capability, Discover the power and versatility of NEXEDGEyet also provides full compatibility with your current abilities. Each of these key digital abilities has been analog equipment. If you are looking to create a developed specifically to perfectly align with your large-scale digital trunked network, NEXEDGE Gen2 requirements for a robust and versatile digital network. has the features, capabilities and performance to

NEXEDGE[®]

Intelligibility

NEXEDGE uses the AMBE+2[™] VOCODER, a state-of-the-art voice digitization and compression technology offering enhanced Forward Error Correction (FEC) and noise reduction for superior clarity at varying signal strengths for all digital call features.



NEXEDGE[®]

Reliability

NEXEDGE systems use the NXDN digital air interface, a suite of digital communications protocols using 4-Level FSK (4LFSK) modulation capable of operating in 12.5 kHz and 6.25 kHz bandwidths. NEXEDGE voice security enhances personnel safety, reduces risk and thwarts possible information breaches by protecting sensitive communications.

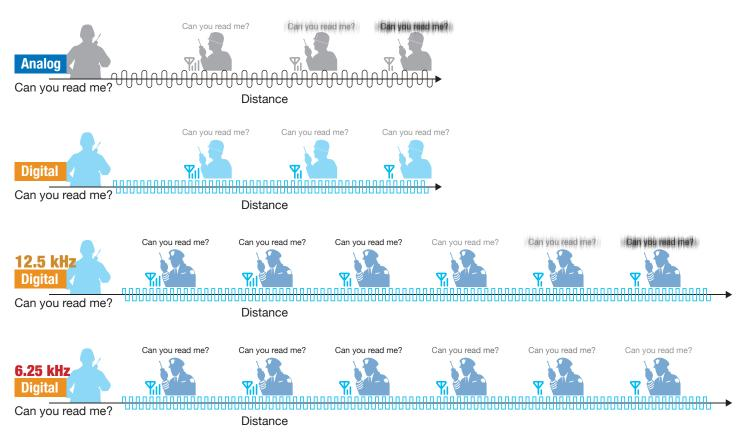
Loud & Clear – Thanks to Advanced Digital Processing

A key element of the NXDN air interface is the AMBE+2[™] vocoder which digitizes speech while retaining natural voice nuances, performs noise reduction, introduces FEC and compresses voice data to accommodate land mobile radio spectrum bandwidth and data rates. Next, the radio's digital signal processor (DSP) protocol packages the vocoder, signaling, control, and FEC data together, converting it to a uniquely filtered 4-Level FSK digital waveform that modulates the transmitter. This results in a low bit-error-rate (BER) digital air interface so you get robust communications even in weak signal strength areas.

Superior Audio Clarity with Extended Coverage

As RF signal strength weakens with distance, analog reception becomes increasingly noisy and intermittent. The low BER of NXDN improves reception in fringe areas, thereby effectively increasing coverage by as much as 20% over FM analog, resulting in a 50% increase in coverage area for digital 6.25 kHz. Furthermore, even compared to digital 12.5 kHz bandwidth operation such as DMR, the narrower 6.25 kHz bandwidth enabled by the FDMA technology of NXDN extends range by 15%. Receiver filters are narrower and can thus reduce noise. The net result is superior clarity over a 30% wider coverage area.



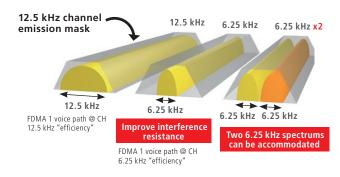


Spectrum Efficiency and Stability

The NXDN air interface is capable of fitting into both 12.5 kHz and 6.25 kHz bandwidth channel operation to ensure rock-steady frequency stability, exceeding all regulatory and emissions mask requirements in all bands.

What's more, the narrower 6.25 kHz bandwidth mode offers a high CNR (carrier-to-noise ratio), so radios can communicate over greater distances.

[NXDN 12.5 & 6.25 kHz]



Flexible Channelization

NEXEDGE equipment will program on any channel center or offset (2.5, 3.125, 5, 6.25, 7.5 kHz PLL channel steps), providing more potential to find frequencies, which is important where narrower channel migration is being forced or there is a need to maximize use of geographical licenses and use split-channels where permitted.

User Validation

All NEXEDGE system configurations validate unit and group IDs for subscriber access. Commercial and private operators can easily activate & deactivate subscriber units via remote programming or system management software. This is ideal for organizations with frequent personnel changes, so radios can be used by contractors, vendors and seasonal/temp workers.

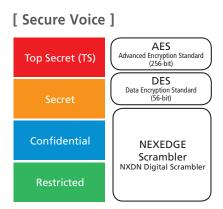
ESN Radio Validation

Each NEXEDGE subscriber radio has a unique and unchangeable factory embedded Electronic Serial Number (ESN) that can be validated for trunked system access. In the event a radio is lost, stolen or compromised, the ESN can be disabled, enabling all other radios to communicate in their talk groups without disruption. The operator's original ID numbering system is preserved because only one subscriber unit is disabled and talk groups shared by many users are unaffected.

Voice & Data Security

The NXDN digital air interface offers inherent security against casual electronic eavesdropping, and subscriber units also include the NXDN 15-bit key scrambling function for secure voice & data IP links are further secured through encrypted VPN tunneling to authenticate and encrypt all inter-site communication. Optional AES & DES encryption modules provide government/military-grade security against more sophisticated eavesdropping technologies.

If a module is installed in any other radio unit, the encryption keys are automatically erased. In addition, if more than 15 radio-password attempts are made, the module's encryption keys are also erased, preserving the fleet's current secure voice integrity.



Radio Password Protection

Each radio can have a required password to authorize operation, thus adding an extra level of security against unsanctioned radio use.

NEXEDGE[®]

Flexibility

NEXEDGE supports both NXDN digital and analog modes via a common transceiver technology, which creating a self-paced migration path to accommodate budgetary, administrative, organization and timeline requirements.

Conventional Mixed Mode

Current analog and NXDN digital fleets can share the same frequency in conventional Mixed Mode, continuing service to aging analog fleet radios as new digital radios are deployed. NEXEDGE radios, capable of both conventional analog and digital operation, can talk to both old and new radios. The Mixed Mode operation is available in base, repeat and direct modes in the following bandwidth combinations: 25, 20*or 12.5 kHz analog with 12.5 or 6.25 kHz NXDN (25 kHz mode capable equipment is only available where permitted by government regulations).

Additionally, all NXDN digital modes use the same Class-C power amplifiers and site management equipment used for current analog stations, ensuring high ROI and a wide range of supplier choices. **Europe*

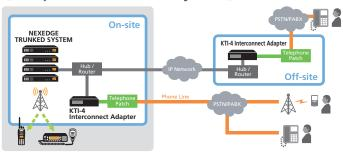
Trunked Channel Shared Mode

NEXEDGE trunked system traffic channels can be shared with existing external analog conventional or analog trunked logic controllers, extending service to analog fleets as they transition to NXDN trunking.

Telephone Interconnect System

The Interconnect Adapter (KTI-4), connected to a NEXEDGE Trunked System, converts analog telephone voice to/from digital, enabling two-way communication between a telephone and a radio. It connects to an analog PABX/PSTN system through analog telephone patch equipment.

[Telephone Interconnect System]



OAA: Over-The-Air-Alias

A calling unit's User ID (UID) alphanumeric alias is sent over the air and displayed on the receiving unit's LCD, so there is no need to program every fleet alias in every radio.

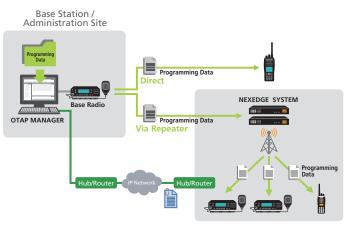
OTAP: Over-The-Air-Programming

The NEXEDGE OTAP Manager software (KPG-150AP/180AP) provides wireless programming for subscriber units in the field. Over-the-air changes to large fleets will result in huge savings by cutting down on extensive travel, labor and fuel costs as well as in lost

OTAP features include:

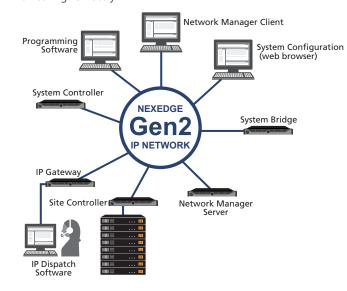
- Programs Subscribers Over-the-Air
- Full & Partial Programming
- OTAP Session Scheduling
- Auto Retries & Pass / Fail Logging
- Fail Safe
- Works with all NEXEDGE Subscribers
- Adds savings for operators and customers.

[NEXEDGE OTAP (KPG-150AP/180AP)]



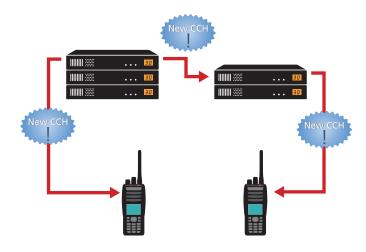
Linux Server-based System Architecture

NEXEDGE Gen2 employs a Linux server-based system architecture that offers a level of reliability that allows you to expand your setup and control capabilities. This enables superior, fine-grained control of networks, systems, sites and peripheral equipment – including the ability to modify a setup and conduct maintenance/ monitoring remotely.



Direct Frequency Assignment (DFA) for Efficient Site/Channel Addition

With the inherent flexibility of NEXEDGE Gen2, you can always keep your system up to date easily and quickly. Unlike NEXEDGE Gen1 models that require collecting every single subscriber unit on the network to add a new channel/site, Gen2 features DFA – Direct Frequency Assignment – simplifying the procedure to ensure that as soon as new frequencies are added to the network, all equipment and subscriber units connected to the network are notified automatically. No radios have to be called in, which means zero downtime for site managers and SMR operators.

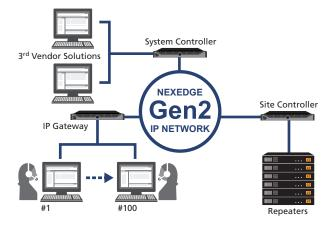


IP Interface, Console Gateway



Up to 100 consoles can link to a single IP gateway (using the KPG-1002GW gateway software) so a single network can connect a maximum of 1,000 consoles. Call recording and logging interfaces are available.

Yet another example of the flexibility of a NEXEDGE Gen2 system is that it is SNMP-compatible throughout the network.



Fleet Priority Channel – Secured Priority Channel Allocation

For demanding mission/operation-critical users, it is essential to have a system that offers top-notch security 24/7. Mission critical users can put their full trust in the NEXEDGE Gen2 system because they can assign a secured priority channel to a specific traffic channel (TCH) – for a group, console, or other peripheral.

Group members will have priority access at all times, which is ideal for public safety applications. Gen2 further enables private system applications, facilitating the development of new solutions – for example, using a Secured Priority Channel for SMR network channel leasing to end users.

CCH	30
	30
	30
	30
	30
Police	30
	30
Console	30

Dual Functional Channel/ Non-Dedicated Control Channel

Channel complex systems require a dedicated control channel (CCH), but it can be difficult to set up such a channel in a way that is cost-effective. However, NEXEDGE Gen2 employs an elegant solution: the CCH and TCH temporarily exchange roles to expand air capacity. This Dual Functional Channel enables you to receive the same level of performance provided by a dedicated control channel but without having to make a large investment. This approach also maximizes traffic capacity without increasing the number of frequencies, and maintains an even load distribution on the repeaters, a solution that makes sense for sites with limited traffic.

7

NEXEDGE[®]

Scalability

As well as traditional conventional systems, conventional IP networks and trunked networks, NEXEDGE allows you to link up to 1,000 sites (up to 24 networks).

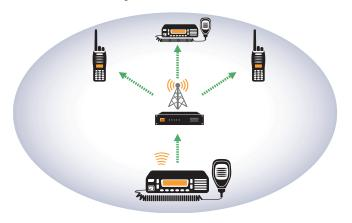


Digital Conventional Systems

NEXEDGE conventional systems offer capabilities beyond analog conventional systems. With large unit ID and talk group ID capacity, operators can identify and segment different departmental/agency groups and sub-groups on shared channels. Mixed Mode allows service to both analog and digital fleets at the same time.

- RAN (Radio Access Number) base units include a 16 RAN capacity conventional repeater controller for 16 user group site sharing (RAN range: 1-64; this is similar to CTCSS/DCS use in FM).
- 1,000 GIDs Large talk group ID capacity for group selective calling.
- 1,000 UIDs Large unit ID capacity for individual selective calling.
- Mixed Channel Type FM & NXDN conventional units can share the same RF channel. Both subscriber units and bases demodulate incoming analog FM or NXDN digital calls and talkback or repeat in the same mode (combination with any bandwidth).

[Conventional System]

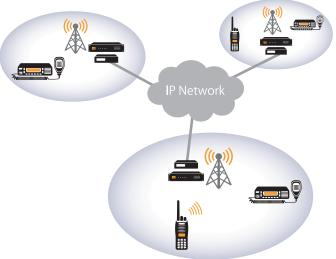


Digital Conventional IP Networks

NEXEDGE Conventional IP Networks offer wide area coverage or coverage fill-in extensions.

- 16 or 48 Site Configurations NEXEDGE Conventional IP networks link up to 16 or 48 digital conventional repeaters into one system for wide area coverage or coverage fill-in extensions.
- Beacon Signals As users roam throughout the network, subscriber units use the beacon signals to choose the best repeater for communications.
- Normal or Automatic Site Roam (per Zone) Subscriber zones can be programmed for "Normal Channel Select," for traditional conventional operation, and/or "Automatic Site Roam," which allows subscribers to scan for site beacon signals to lock on to in order to make or receive network calls
- **Receiver Voting** Voting systems extend the portable talk-in range of an NXR-710/810 conventional repeater by utilizing a constellation of satellite receivers linked to the repeater site. Portable signal strength data (RSSI) is sent via IP link to the repeater site which compares and selects the receiver site with the best audio quality for re-transmission.

[Conventional IP Network]

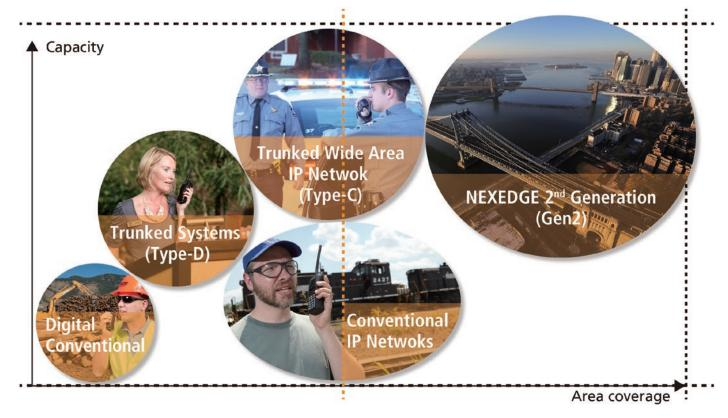


NXDN Type-C Trunked Systems

Specified as the FB8*-based full-featured digital protocol by the NXDN Forum, NXDN Type-C has been used for NEXEDGE since 2007. As well as Type-C it is known as Control Channel based or Centralized Control trunking, which is controlled centrally using a dedicated control channel that is continuously transmitting and receiving. As with MPT 1327, registration is required.

Type-C trunked systems provide increased call capacity, enhanced call capabilities, improved security and faster communications with less user interaction than conventional systems. The system automatically assigns channels for faster and more efficient use of spectrum, allowing users to concentrate on the job at hand.

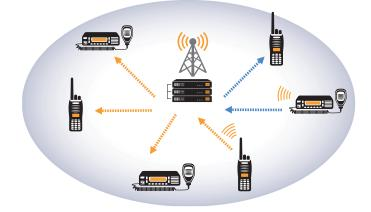
- System Call Queuing Stack call requests and processes calls when a channel becomes available. System operators can assign higher queue priority to certain users and preempt lower priority users for more important dispatch and emergency calls.
- **Priority Monitor** Monitor for up to 4 high priority talk groups and automatically switches radios to a higher priority call, such as from a dispatcher or supervisor.
- Privacy Assures complete privacy for group and individual calls. Other users on the system cannot monitor calls.
- Late entry Subscriber units may join a group or individual call already in progress after powering on or upon entering the system coverage area.
- Message Trunking Users are granted access to a traffic channel for the length of a two-way call to reduce interruptions by utilizing fewer system resources.
- Transmission Trunking Optimizes channel resources during peak traffic hours by allowing channel access only during each push-to-talk.



NXDN Type-D Trunked System

Economical alternative to the Type-C trunked system, Type-D trunked system is the FB6*-based digital LTR® protocol specified by the NXDN Forum. Unlike Type-C trunking, there is no dedicated control channel: trunking is under the control of the home repeater assigned to each radio. Similar to LTR, there is no need for registration. *FCC Station Class Code Designations

[Trunked System]



Digital Trunked Wide Area IP Networks

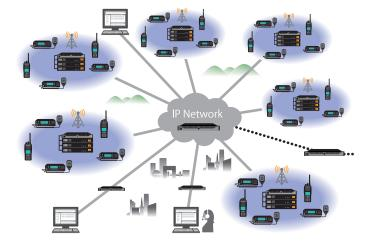
The network option leverages the power of IP to link multiple digital trunked sites (up to 1,000 with NEXEDGE Gen2) for wide area roaming and calling — across a campus, city, country, or region. Scalable networks can be created over existing IT assets, private microwave, spread-spectrum links or carrier services using standard 10/100 Base-T Ethernet switches and routers. The 60,000 group ID and unit ID network capacity is sufficient for large organizations and multi-user system sharing.

Tornadoes and forest fire happen without warning, and NEXEDGE makes it possible to build a highly flexible system to respond swiftly and dynamically to immediate challenges.

Subscriber units use advanced control channel hunting algorithms, RF signal strength and digital signal guality monitoring to automatically determine the best site for accurate and resourcesensitive roaming and registration decisions.

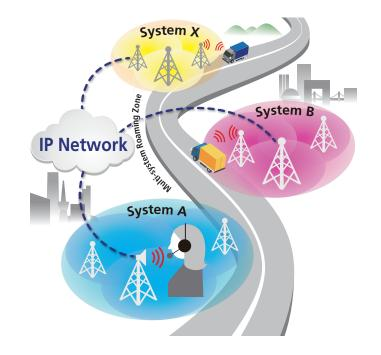
- All Call Calls all fleets or all units in a fleet in emergencies and for critical incident response.
- Remote Group Add Adds a new GID to subscriber units remotely over-the-air to form a workgroup for emergencies, special events, special operations or critical incidents.
- Control/Traffic Channel Switching Designates a Traffic Channel as a new Control Channel should the original become disabled. Disabled Traffic Channels are automatically removed from service.

[Digital Trunked Wide Area IP Network]



Multi-system Roaming -Highly Scalable IP Network

NEXEDGE Gen2 Multi-system Roaming Gateway Server has been developed to meet the needs of operators expanding to large-scale regional systems. Using the Multi-system Roaming, it is possible to connect to different trunked systems operated by other SMR/PAMR operators based on Gen2. Users will be able to enjoy seamless auto-roaming connection among individual networks with different system codes. By supporting the voice and data features of a local network across a large-scale system, NEXEDGE Gen2 serves the requirements of SMR and private operators for state-wide, multi-state or national systems.



Extended Coverage

Because an RF signal weakens with distance, analog reception becomes increasingly noisy and intermittent. The low BER of NXDN improves reception in fringe areas, thereby effectively increasing range by as much as 20% over FM analog, resulting in a 50% increase in coverage area for digital 6.25 kHz.

Compared to digital 12.5 kHz bandwidth operation, the narrower 6.25 kHz bandwidth enabled by the FDMA technology of NXDN extends range by 15%. Receiver filters are narrower and can thus achieve superb C/N (carrier-to-noise) ratio. The net result is superior clarity over a 30% wider coverage area.



6.25 kHz At a total of 2150 sg. miles coverage 6.6-mile radius per site / only 16 site total



12.5 kHz digital system 5.8-mile radius per site / 21 site total

Note: Map and coverage areas shown are simulated picture and not to scale

NEXEDGE[®]

Manageability

NEXEDGE Application Software and Dispatch System effectively and efficiently manage your fleet.

Centralized System Management

Sophisticated network system management software reduces operation and maintenance costs. It offers such features as remote programming, firmware uploading, subscriber unit access management, monitoring and diagnostic capabilities – all from a secure Windows®-based application via direct connection, IP connection or dial-up modem. Access is limited to authorized personnel only.

- Subscriber Privileging UID/GID validation, Class-of-Service entries of 5.000 UID/GID each for Gen2 or 127 UID/GID each for Gen1; 5,000 Fleet UID/GID lists permit operators to grant certain access privileges, call types, inter-site call capabilities and queue priority to any groups and/or individuals on a system.
- Real-Time Activity Monitoring Activity dashboard maintains activity records for troubleshooting.
- Call Logs Operators can download detailed call activity of any channel, site, individual or group for traffic, security and incident analysis.
- Channel Loading Graphs Track usage and blocking statistics to identify possible system traffic/capacity issues.
- NXR Diagnostics Operators can remotely monitor each NXR unit's hardware and Ethernet network interface to identify possible problems at any site.
- NXR Firmware Uploading Operators can remotely update operational firmware in all NXR units without having to drive to a site.



NEXEDGE Repeater Monitor

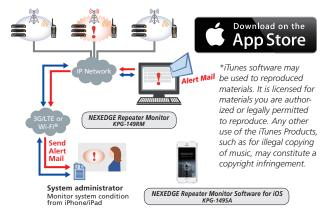
The NEXEDGE Repeater Monitor provides around-the-clock remote IP monitoring of all repeaters on an NXDN single-site or multi-site trunked network and on NXDN conventional IP networks. This software alerts supervisors and technical personnel of systemic problems or failures at any site. The repeater monitor can be set to sound a PC alarm and send multiple emails or SMS text messages upon receiving an alert. All events are recorded in a log file.

- Repeater Diagnostics Via IP
- WAV File Alarms
- Email/SMS Alert Notifications
- Log File Download
- Single-site Trunked & Multi-site Networks
- Conventional & Conventional IP
- Network Link

Notification When a trunked network IP link is disrupted, the site reverts to single-site trunked operation and a network link message can be broadcast over the air, while an alert tone is sounded on the radios of the system operator and on-call technician.

NEXEDGE Repeater Monitor Software for iOS

This iPhone/iPad app can notify staff of remote repeater incidents. Note that it is designed specifically for use with the KPG-149RM PC software. Owing to iOS restrictions, the app is unable to detect incidents while the smart device is in sleep mode or when the app is operating in the background, but since the PC-based KPG-149RM monitors repeaters around the clock, it can notify the smart device user via email (Alert Mail) at any time.



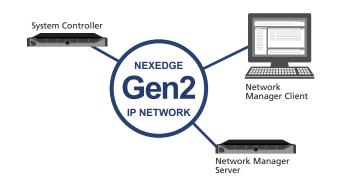
Network Manager System & Client for Gen2

NEXEDGE Gen2 employs a server-based network design with a system controller to ensure efficient system management. The addition of Network Manager System & Client enables comprehensive monitoring of large-scale systems with multiple access points. Network assets are managed using the SNMP protocol, while IP assets are managed with a single program. In addition to NEXEDGE server and repeater monitoring, IP asset and network monitoring is also possible; this includes network traffic and load, network path, subscriber registration, latency, event and error monitoring. Other functions include log acquisition and analysis; call log acquisition and analysis by group, site and call type; reporting and alert settings.

Use of SNMP provides flexible means for status monitoring of network hardware such as routers and switches, as well as Windows and UNIX servers. It also facilitates resource, performance and traffic monitoring. The system is compatible with commercially available network monitoring applications.

• KPG-1003NS Network Management Server Software

• KPG-1004NC Network Management Client Software



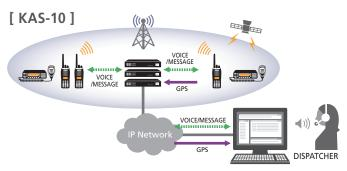
NEXEDGE AVL & Messaging

KENWOOD's KAS-10 dispatch application easily integrates with a NEXEDGE control station radio for operation on all system types or as a virtual PC radio via an IP connection to a NEXEDGE network. Voice messaging and AVL functions run independently.

- 999 Mobile ID CapacityNEXEDGE Conventional &
- Trunked Systems
 Analog Conventional &
- LTR® Systems
- Microsoft® MapPoint® 2006/ 2009/2010 /2011 Mapping

Google Earth[™] Maps (KML Output) NEXEDGE VoIP Dispatch

- 100 Group Scan with 4 Priority Monitor ID's
- NXDN Voice Scrambling
 Dispatch Console Window



Increased GPS Capacity / GPS Report Channel

GPS is a widely used tool to track the position of personnel and vehicles. NEXEDGE Gen2 further enhances GPS operation to facilitate management. The System Controller is aware at all times how many GPS-equipped subscriber units (SUs) are on duty, and when a new SU is registered, the controller assigns a reporting frame and traffic channel.

Improvements to the air protocol minimize data overhead, maximizing traffic/data capacity while reducing GPS data processing time.

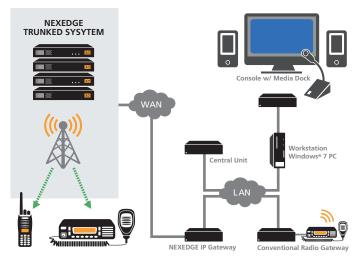


NEXEDGE Dispatch

KENWOOD's NEXEDGE Dispatch System is a dedicated end-to-end, IP-based telecommunications console system designed for medium to large operations.

- IP Gateway Connection to NEXEDGE Trunked Repeater
- Group, Individual, Emergency, Status, Encryption
- Analog/ NEXEDGE Conventional Radio Gateway
- Patching at Dispatch Console
- Network Redundancy & Hot Standby Provide 99.999% Availability
- System-Wide Aux I/O
- Supports Distributed Console System Design

[NEXEDGE Dispatch System]



Wireless Image System

This innovative system consists of a monitor station (KVT-11) and a base station (KAS-11) linked via NEXEDGE digital transceivers*. Still images are transmitted from the remote camera to the base station computer, which serves as the control and monitoring center. Several sites can be monitored simultaneously.

*Models compatible with transparent mode.

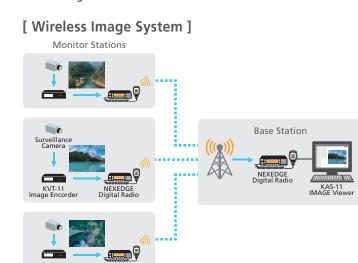
Remote Wireless Camera

• NEXEDGE System Compatible

- Base Monitoring / Image Viewer
 Compression
 - Transfers in 1.5 Minutes or Less

• MPEG-4 AVC/H.264 Video

- 900KB VGA-Res Color or B&W Images



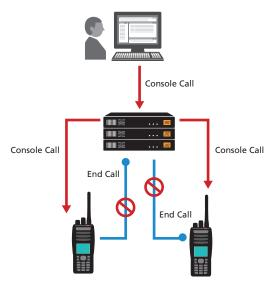
Browser-Based Multi-Access Configuration Tool

This browser-based configuration tool replaces the KPG-110SM System Manager. You can now use a PC or even mobile device to monitor, in real time, the access status of multiple users from multiple login points with access control. Upload a firmware update to the System Controller for an automatic update of all repeaters, assuring that all repeaters are constantly operating on the latest firmware. This ensures that all repeaters on the network will always have the latest firmware version. Log management via the System Controller is also possible. And since this is a browser-based approach, flexibility is assured: as long as you are connected to the network, you can access the system from anywhere to remotely configure network settings.

Call Preemption/Interruption for Consoles



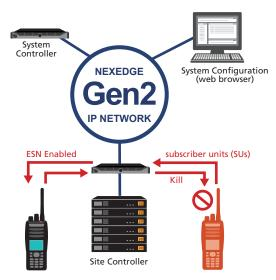
Supervisors and console operators – for example, in airport control towers and taxi dispatch centers – can use this feature, to ensure that console calls have priority. If there is no traffic channel available, the console can take over a channel: radios in operation will automatically stop ongoing call transmission/reception, and the console will be able to communicate directly with their users. Call interruption facilitates emergency alerts or instructions to be issued to a large number of users at the same time, making this feature also useful for public safety.



Schedulable Stun/Kill



To prevent unauthorized access and/or theft of radios, the electronic serial numbers are screened by the system. When a radio is keyed up, the ESN is constantly screened; if an unauthorized person is trying to access the network, the operator has the option to initiate a stun or kill to disable the radio. Prescheduling is convenient for setting up rental subscriber units. For instance, you can set up to renew contract when a payment is made. The radio can be disabled when the contract ends, or the radio not being returned on a specific date. Configuration is browser-based to ensure flexibility.

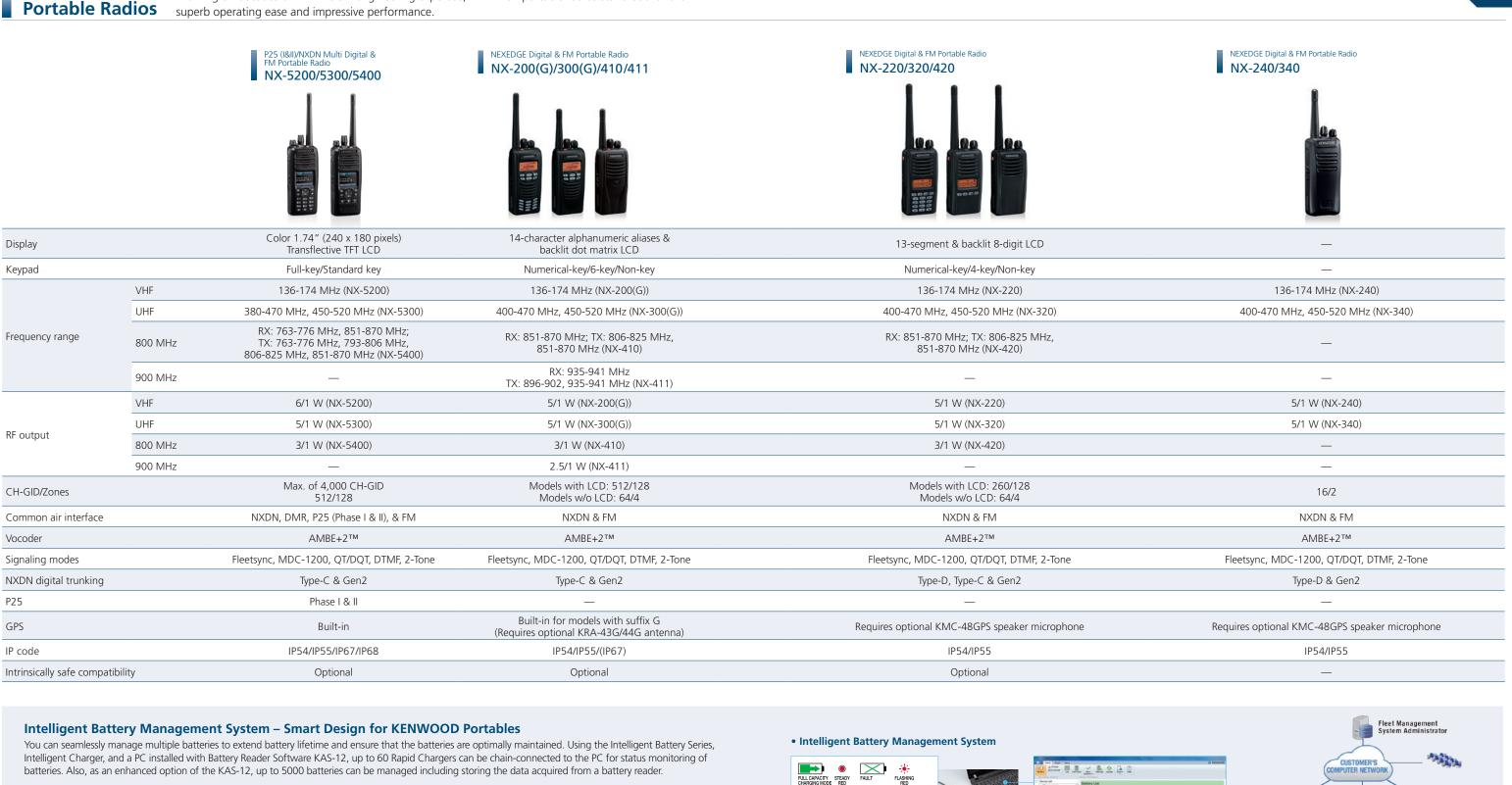


Gen2

LINEUP



Drawing on decades of KENWOOD engineering expertise, NEXEDGE portable radios stand out for their



• Intelligent Battery Series

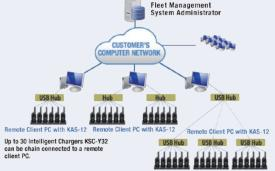


• Intelligent Charger KSC-Y32

Battery conditions are displayed in illuminated color indicators on the charger, which are also displayed on a connected PC with the same color scheme. Red, yellow and green LEDs provide users with at-a-glance information for comprehensive battery management.







Mobile Radios

Offering intuitive operation with ergonomic controls and a high-visibility display, NEXEDGE mobile radios provide extensive FM/digital capabilities on the road.

		P25 (I&II)/NXDN Multi Digital & FM Mobile Radio NX-5700/5800/5900 NX-5700B/5800B/5900B	NEXEDGE Digital & FM Mobile Radio NX-700H/800H NX-700/800/900/901	NEXEDGE Digital & FM Mobile Radio NX-720H(G)/820H(G) NX-720(G)/820(G)/920(G)	NEXEDGE Digital & FM Mobile Radio NX-740H/840H NX-740/840
Display		Color 2.55" (154 x 422 pixels) TFT LCD	14-character alphanumeric aliases & backlit dot matrix LCD	13-segment & backlit 8-digit LCD	7-segment & 2-digit LED
Frequency range	VHF	136-174 MHz (NX-5700/5700B)	136-174 MHz (NX-700H/700)	136-174 MHz (NX-720H(G)/720(G))	136-174 MHz (NX-740/740H)
	UHF	380-470 MHz, 450-520 MHz (NX-5800/5800B)	450-520 MHz, 400-470 MHz, 380-400 MHz (NX-800H/800)	450-520 MHz, 400-470 MHz, 350-400 MHz (NX-820H(G)/820(G))	400-470 MHz, 450-520 MHz (NX-840/840H)
	800 MHz	RX: 763-776 MHz, 851-870 MHz; TX: 763-776 MHz,793-806 MHz, 806-825 MHz, 851-870 MHz (NX-5900/5900B)	RX: 851-870 MHz, TX: 806-825 MHz / 851-870 MHz (NX-900)	RX: 851-870 MHz, TX: 806-825 / 851-870 MHz (NX-920(G))	_
	900 MHz	_	RX: 935-941 MHz, TX: 896-902, 935-941 MHz (NX-901)	—	_
RF output	VHF	50-5 W (NX-5700/5700B)	30-1 W (NX-700) 50-10 W (NX-700H)	50-30-5 W (NX-720H(G)) 30-5 W (NX-720(G))	50-25-5 W (NX-740H) 25-5 W (NX-740)
	UHF	45-5 W (NX-5800/5800B)	45-10 W: 40-10W for 490-512 MHz, 35-10 W for 512-520 MHz (NX-800H) 30-1 W: 25-1 W for 490-520 MHz (NX-800)	45-30-5 W (NX-820H(G)) 30-5 W (NX-820(G))	45-25-5 W (NX-840H) 25-5 W (NX-840)
	800 MHz	35-2 W: for 806-825 MHz, 851-870 MHz 30-2 W: for 763-776 MHz, 793-806 MHz (NX-5900/5900B)	15-5 W (NX-900)	15-5 W (NX-920(G))	_
	900 MHz	—	15-5 W (NX-901)	—	—
H-GID/Zones		Max. of 4,000 CH-GID 512/128	512/128	260/120	16/2
ommon air intei	face	NXDN, DMR, P25 (Phase I & II), & FM	NXDN & FM	NXDN & FM	NXDN & FM
ocoder		AMBE+2™	AMBE+2™	AMBE+2™	AMBE+2™
ignaling modes		Fleetsync, MDC-1200, QT/DQT, DTMF, 2-Tone	Fleetsync, MDC-1200, QT/DQT, DTMF, 2-Tone	Fleetsync, MDC-1200, QT/DQT, DTMF, 2-Tone	Fleetsync, MDC-1200, QT/DQT, DTMF, 2-Tone
XDN digital trur	iking	Type-C & Gen2	Type-C & Gen2	Type-D, Type-C & Gen2	Type-D & Gen2
25		Phase I & II	_	_	_
PS		Requires optional GPS Active Antenna KRA-40G	Optionally available	Built-in for models with suffix G (Requires optional GPS Active Antenna KRA-40G)	Requires optional DB-15 connection
^o code		IP54/IP55	IP54/IP55	IP54/IP55	IP54

Base-Repeaters NEXEDGE repeaters save space.

Built tough for 24/7 reliability and fully supporting mixed FM/digital operation, the slim form factor of

	E Digital & FM Base-Repeater • 5700/5800/900/90		NEXEDGE Digital & FM Base-Repeater NXR-710/810	
	VHF	136-174 MHz (NXR-5700)	136-174 MHz (NXR-710)	
Frequency	UHF	Type 1: 450-520 MHz, Type 2: 400-470 MHz, Type 3: 350-400 MHz (NXR-5800)	450-520 MHz, 400-470 MHz (NXR-810)	
range	800 MHz	RX: 806-825, TX: 851-870 MHz (NXR-900)	_	
	900 MHz	RX: 896-902 MHz, TX: 935-941 MHz (NXR-901)	_	
	VHF	25/5/0.5 W (NXR-5700)	50 W @50% duty, 25 W @100% duty (NXR-710)	
DE output	UHF	25/5/0.5 W (NXR-5800)	40 W @50% duty, 25 W @100% duty (NXR-810)	
RF output	800 MHz	360-100 mW (NXR-900)	—	
	900 MHz	360-100 mW (NXR-901)	_	
IP interface for sending remote control command		Built-in (in conventional and trunking modes)	Optional (in conventional mode)	
Common air inte	rface	NXDN & FM	NXDN & FM	
Vocoder		AMBE+2™	AMBE+2™	
Multi-operation		Multi-Digital and FM analog on the same channel	NXDN digital conventional, FM analog on the same channel	
Scanning (conven	tional mode)	30 channels in conventional mode	30 channels in conventional mode	
NXDN digital trunking		Type-C & Gen2	Type-D	
P25		_	_	

Multiple Configurations

The NX-5700(B)/5800(B)/5900(B) mobile radios allow users to create a variety of configurations to suit diverse requirements by combining different options.

2. Single Remote Control Head x Multi RF Decks* Operate multiple radios as if they were one by adding an RF Deck. configuration. Two operators can control 2 radios from separate control heads.





- 1. Single Remote Control Head x Single RF Deck The detachable front control panel of the radio is used as a Remote Control Head.
- 3. Dual Remote Control Heads x Single RF Decks* One controller can be mounted on the dashboard, with the other at the rear. 4. Dual Remote Control Heads x Multi RF Decks* The convenience of a dual control head added to multiple RF decks (3 maximum) *Future availability

IP Network Connector for the NXR-710/810 Series – KTI-3 The Conventional IP Network feature is available for NXR-710/810 repeaters with the

Network Interface Unit KTI-3.

Telephone Interface Adapter for the NXR-5700/5800/900 Series – KTI-4

The KTI-4 Telephone Interconnect Adapter adds telephone system connectivity to the NXR-5700/5800/900 based trunking system with an analog telephone patch, such as the Zetron M30, M735 or others. It is ideal for customers with intentions to enhance the flexibility of their networks by connecting their trunking system to a telephone line.

Multipurpose Network / Interface Box for the NXR-710/810 Series - KTI-5*

*KTI-5 is a hardware / device only, requires appropriate firmware.